



Load Cell Selection Manual

ENTERPRISE PROFILE



30 years Industry Experience



R&D Patent





General Measure established in 1993, as one of China's earliest industrial weighing company who is also a national high-tech enterprise, has over 50 people in the R&D team. For 28 years, we have been committed to improving the automatic process of industrial weighing and the precision of weighing control.

In 2003, we began to open the overseas market. Since 2006, General Measure dominated the high-end market and occupying more than 25% of the market in China. To expand the global business scale, we have been focusing on overseas markets since 2012. It has been seen that the average sales growth is above 30% every year.

We will continue to provide reliable industrial weighing indicators and equipment with excellent performance and weighing solutions with innovative value to our partners. Listening, Innovating, and growing together is our value, which guides us to achieve win-win cooperation by helping clients achieve their goals.

GENERAL MEASURE

CONTENTS 目录 Load Cell -03 S Type Load Cell GML-DHH3C 04 GML-DHH3 **Bending/Beam Load Cell** GML-DHH8SB 06 GML-DHH8Q 08 GML-DHH5 09 GML-DHH8B 12 **Single Point Load Cell** GML-DHH6 ----- 11 **Canister Load Cell** GML-DHH4ZS 13

Weighing Module

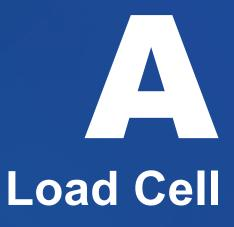
With Bending/Beam Load Cell

GML-DHH8SB-M1	16
GML-DHH8SB-M2	17
GML-DHH8Q-M	- 18
GML-DHH8B-M	- 19
GML-DHH5-M	20

With Canister Load Cell

GML-DHH4ZS-M 21

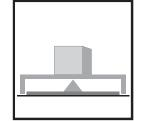
15



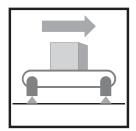


HOD ONLOW CARD LAND

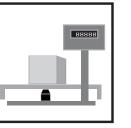
Platform Scale with mutiple load cell



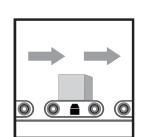
Platform Scale with single load cell



Belt scale



Commercial scale



Check weigher



Loss-in-weight scale



Crane scale



Filling scale



Packing scale



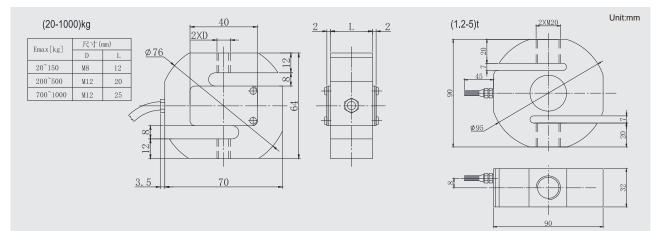




Compact installation at minimum installation height. Easy installation.

Option: Alloy steel, Stainless steel.

Material	Model
Alloy steel	GML-DHH3C
Stainless steel	GML-DSH3C



Item	Unit	Paramete	ər						
Accuracy class		C2		C 3					
Maximum capacity (Emax)	t	0.1,0.2,0.25,0.3,0.5,1,2,5							
Minimum LC verification interval (Vmin)	% of Emax	0.0200							
Sensitivity (Cn)	mV/V	mV/V 2.0±0.002							
Zero balance	mV/V	0±0.03/	0 ± 0.02						
Temperature effect on zero balance (TK0)	% of Cn/10K	±0.02	±	0.017	0				
Temperature effect on sensitivity (TKc)	% of Cn/10K	±0.02	<u>+</u>	0.017	0				
Hysteresis error (dhy)	% of Cn	±0.0270	±	0.018	0	_			
Non-linearity(dlin)	% of Cn	±0.0250 ±0.0167							
Creep(dcr) over 30 min.	% of Cn	±0.030 ±0.0167							
Input (RLc) &Output resistance (R₀)	ut (RLc) &Output resistance (Ro) Ω 400 \pm 10 & 352								
Nominal range of excitation voltage (Bu)	v	5~1	2						
Insulation resistance (Ris) at50Vdc	MΩ	≥50	00						
Service temperature range (Btu)	°C	-30~	70						
Safe load limit (E∟) & Breaking load(Ed)	% of Emax	120 &	200						
Protection class according to EN 60 529 (IEC 529)		0.1t \sim 1t:IP67	;2t~5t:I	P68					
Material		Option: Alloy steel,Stainless steel.							
Maximum capacity (Emax)	t	0.1,0.2,0.25,0.3,0.5	1	2	3	Γ			
Deflection at Emax (snom) ,approx	mm	0.15	0.25		0.45				
Weight(G),approx	kg	0.6	0.8		1.5				
Cable: Diameter: Ø5mm Length	m	{	5						

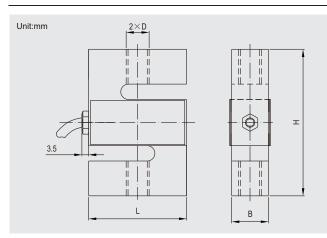




Compact installation at minimum installation height. Easy installation.

Option: Alloy steel, Stainless steel.

Material	Model
Alloy steel	GML-DHH3
Stainless steel	GML-DSH3



Emax[t]	Н	L	В	D
0.1,0.2,0.25,0.3,0.5	76.2	51	19.1	M12
1	76.2	51	25.4	M12
2,3,5	100.4	76.2	31.8	M20×1.5



crane scale,belt scale,blending system

Item	Unit	Parameter						
Accuracy class		C2		C	3			
Maximum capacity (Emax)	t	0.1,0.2,0.25,0						
Minimum LC verification interval (Vmin)	% of Emax	0.0200	00					
Sensitivity (Cn)	mV/V	TCA:2.0±0.002	/TCAB:	3.0±0	0.003			
Zero balance	mV/V	TCA:0±0.02/1	CAB:0	±0.03	3			
Temperature effect on zero balance (TK0)	% of Cn/10K	±0.02		±0.0	170			
Temperature effect on sensitivity (TKc)	% of Cn/10K	±0.02		±0.0	170			
Hysteresis error (dhy)	% of Cn	±0.0270		±0.0	180	_		
Non-linearity(dlin)	% of Cn	±0.0250		±0.0	167			
Creep(dcr) over 30 min.	% of Cn	± 0.030	±0.0167					
Input (RLc) &Output resistance (Ro)	Ω	400±10 &	352±3	3		_		
Nominal range of excitation voltage (Bu)	V	5~1	2					
Insulation resistance (Ris) at50Vdc	MΩ	≥50	00					
Service temperature range (Btu)	°C	-30~	70					
Safe load limit (E∟) & Breaking load(Ed)	% of Emax	120 &	200					
Protection class according to EN 60 529 (IEC 529)		0.1t∼1t:IP67	;2t~5t:II	P68				
Material		Option: Alloy steel,Stainless steel.						
Maximum capacity (Emax)	t	0.1,0.2,0.25,0.3,0.5	1	2	3			
Deflection at Emax (snom) ,approx	mm	0.15	0.25		0.45			
Weight(G),approx	kg	0.6	0.8		2.5	_		
Cable : Diameter : Ø5mm Length	m	5	5			_		

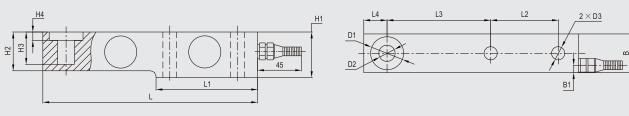




Compact installation at minimum installation height. Easy installation.

Option: Alloy steel, Stainless steel.

Material	Model
Alloy steel	GML-DHH8SB
Stainless steel	GML-DSH8SB



Unit:mm

Emax[t]	L	L1	L2	L3	L4	H1	H2/B	B1	НЗ	H4	D1	D2	D3
0.5,1,2,3	203	95	64	98	22	43	36.6	7	30.5	8	ø32	ø16	ø13
5,7.5,8	235	110	66	124	22	52	48	7	30	12	ø38	ø22	ø21
10,15	279	133	82	140	32	67	60	8.5	20	8.5	ø48	ø32	ø28
20,25	318	153	89	159	38	82.5	70	9.5	24	9.5	ø54	ø38	ø34



£

Floor scale, blending scale, hopper scale, platform scale

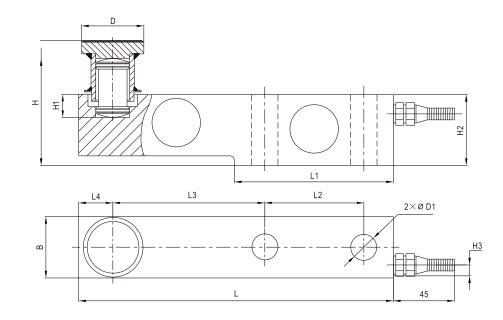
Specifications Exc+ (Red); Exc-(Black); Sig+ (Green); Sig- (White)

Item	Unit			Pa	ramete	er				
Accuracy class			C2				C 3			
Maximum capacity (Emax)	t		0.5,1,2,3,5,7.5,8,10,15,20,25							
Minimum LC verification interval (Vmin)	% of Emax	0.	0200				0.0100)		
Sensitivity (Cn) / Zero balance	mV/V		2	2.0 ± 0.	002 / 0) ± 0.02	2			
Temperature effect on zero balance (TK ₀)	% of Cn/10K	±0.02 ±0.0170								
Temperature effect on sensitivity (TKc)	% of Cn/10K	±	±0.02 ±0.0170							
Hysteresis error (dhy)	% of Cn	±	0.0270			=	±0.018	30		
Non-linearity(dlin)	% of Cn	±0	0.0250			-	±0.016	67		
Creep(dcr) over 30 min.	% of Cn	±0	0.0233			±0.0167				
Input (R∟c) &Output resistance (R₀)	Ω	400±10 & 352±3								
Nominal range of excitation voltage (Bu)	v				5~12					
Insulation resistance (Ris) at50Vdc	MΩ			2	>5000					
Service temperature range (Btu)	°C				-30~7	0				
Safe load limit (EL) & Breaking load(Ed)	% of Emax		150 &	300(0.	5t~5t);	120&2	00(8t~	25t)		
Protection class according to EN 60 529 (IEC 529)		500kg:IP67;1t~25t:IP68								
Material		Option: Alloy steel,Stainless steel.								
Maximum capacity (Emax)	t	0.5,1,2	3	5	7.5/8	10	15	20	25	
Deflection at Emax (snom) ,approx	mm	<1		<1.2	<1.5	<	1.2	<	1.5	
Weight(G),approx	kg	2.2		4	.2	8	.0	11.5		
Cable : Diameter : Ø6mm Length	m	2.6	3.5	5	.2	7	12	1	2	

- 06 -



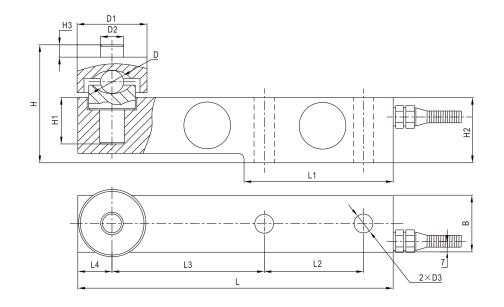
GML-DHH8SB Struture



Emax[t]	L	L1	L2	L3	L4	В	Н	H1	H2	H3	D	D1
0.5,1,2,3	203	95	64	98	22	36.6	58	30.5	43	7	ø 35	ø13
5,7.5,8	235	110	66	124	22	48	81	30	52	7	ø42	ø21
10,15	279	133	82	140	32	60	128	20	67	8.5	ø 57	ø28
20,25	318	153	89	159	38	70	144	24	82.5	9.5	ø70	ø34

В

Α



Emax[t]	L	L1	L2	L3	L4	В	н	H1	H2	Н3	D	D1	D2	D3
0.5,1,2,3	203	95	64	98	22	36.6	79	30.5	43	9	ø16	ø45	ø15	ø13
5,7.5,8	235	110	66	124	22	48	104	30	52	10	ø25	ø52	ø21	ø21



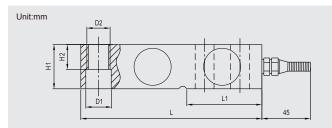


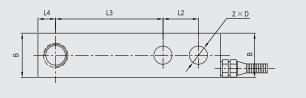
Compact installation at minimum installation height Easy installation.

With overload stop and stay rod, Self-restoring due to pendulum bearing.

Option: Alloy steel, Stainless steel.

Material	Model
Alloy steel	GML-DHH8Q
Stainless steel	GML-DSH8Q





Emax[t]	L	L1	L2	L3	L4	В	H1	H2	D	D1	D2
0.5~2.5	130	53.5	25.4	76.2	12.7	31.8	31.8	20	ø 13	ø17.5	M16×1.5
3~5	171.5	72.5	38.1	95.3	19	38.1	38.1	26	ø 20	ø 20	M18×1.5
10	225.5	102	50.8	124	25.3	50.8	50.8	25.4	ø27	Ø 27	M24×2



Floor scale, blending control system, platform scale

Item	Unit	Parameter							
Accuracy class		C1 C 3							
Maximum capacity (Emax)	t	0.5,1,2,2.5,3,5,7.5,10							
Minimum LC verification interval (Vmin)	% of Emax		0.0	200			0.010	0	
Sensitivity (Cn) / Zero balance	mV/V			3.0	± 0.003	3 / 0 ± 0	.03		
Temperature effect on zero balance (TK0)	% of Cn/10K		\pm	0.02			±0.01	70	
Temperature effect on sensitivity (TKc)	% of Cn/10K		\pm	0.02			±0.01	70	
Hysteresis error (dhy)	% of Cn		±0.	0270			±0.01	80	
Non-linearity(dlin)	% of Cn		±0.	0250			±0.01	67	
Creep(dcr) over 30 min.	% of Cn		±0	.030			±0.01	67	
Input (R∟c)&Output resistance (R₀)	Ω	400±10 & 352±3							
Nominal range of excitation voltage (Bu)	v				5~	12			
Insulation resistance(Ris)at 50Vdc	MΩ				≥5	000			
Service temperature range (Btu)	°C				-30-	~70			
Safe load limit (EL)&Breaking load(Ed)	% of Emax				120 8	200			
Protection class according to EN 60 529 (IEC 529)				0.5	t:IP67;	1t~10t:	IP68		
Material		Option: Alloy steel, Stainless steel.							
Maximum capacity (Emax)	t	0.5 1 2 2.5 3 5 7.5 1						10	
Deflection at Emax (snom) ,approx	mm		<0).65		<0	.75	<0).85
Weight(G),approx	kg		1	.0		2	.1	4	.2
Cable: Diameter: Ø6mm Length	m		:	3		4	.2		5



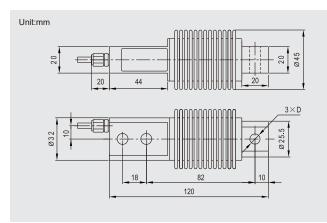


Compact installation at minimum installation height Easy installation.

With overload stop and stay rod, Self-restoring due to pendulum bearing.

Option: Alloy steel, Stainless steel.

Material	Model
Alloy steel	GML-DHH5
Stainless steel	GML-DSH5



Emax[kg]	D
10,20,50,75,100,200,250	Ø 8.2
300,500	ø10.2



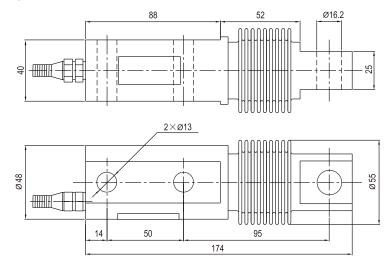
hopper scale, belt scale, blending system

Item	Unit			Parameter							
Accuracy class				C2 C 3							
Maximum capacity (Emax)	kg			10,20,50,75,100,200,250,300,500,1000					0		
Minimum LC verification interval (Vmin)	% of	Emax		0.0200 0.0100					00		
Sensitivity (Cn) / Zero balance	mV/V	/				2.0 ±	0.002	2 / 0 ±	0.02		
Temperature effect on zero balance (TKo)	% of	Cn/10	<		± 0	0.02			±0.01	170	
Temperature effect on sensitivity (TKc)	% of	Cn/10	<		±C	0.02			±0.01	170	
Hysteresis error (dhy)	% of	Cn			±0.	0270			±0.01	180	
Non-linearity(dlin)	% of	Cn			±0.	0250			±0.01	167	
Creep(dcr) over 30 min.	% of	Cn			±0.	0233			±0.01	67	
Input (RLc) & Output resistance (R₀)	Ω			400±10 & 352±3							
Nominal range of excitation voltage (Bu)	v						5~	12			
Insulation resistance (Ris) at50Vdc	MΩ						≥50	000			
Service temperature range (Btu)	°C						-30-	~70			
Safe load limit (E∟) & Breaking load(Ed)	% of	Emax					120 8	200			
Protection class according to EN 60 529 (IEC 529)							IP	68			
Material				Option: Alloy steel,Stainless steel.							
Maximum capacity (Emax)	kg	10	20	50	75	100	200	250	300	500	1000
Deflection at Emax (snom) ,approx	mm	0.31 0.39 0.4					0.55				
Weight(G),approx	kg					0.5					1.9
Cable : Diameter : Ø5mm Length	m					3					5

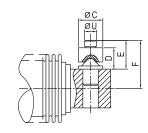


GML-DHH5 Structure

1000kg

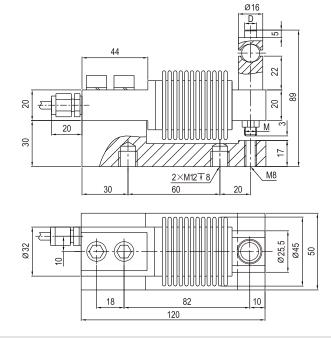


Cone and conical pan for Emax 10kg...1t.



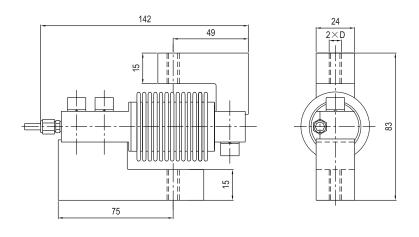
Emax	С	D	E	U	Х
10~200kg	15	16	21	8.1 _{-0.05}	26
300,500kg	18	24	32	11 _{-0.05}	34
1t	18	24	32	11 _{-0.05}	36.5

(10kg~500kg)



Emax[kg]	D	М
10,20,30,50,75 100,200,250	ø8	M8
300,500	ø10	M10

(10kg~500kg)

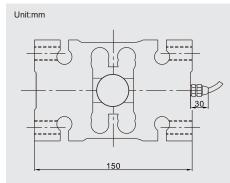


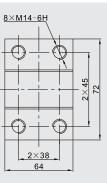
Emax[kg]	D
10,20,30,50,75 100,200,250	M8
300,500	M10





Equipped with load cell ,Accuracy class C2,C3. Compact installation at minimum installation height. Easy installation. Alloy steel.







Specifications Exc+ (Red); Exc-(Black); Sig+ (Green); Sig- (White)

Item	Unit	Parameter					
Accuracy class		C 2 C 3					
Maximum capacity (Emax)	kg	50, 100, 200, 300, 500, 1000					
Sensitivity (Cn) / Zero balance	mV/V		2.	0±0.2/	0 ± 0.1		
Temperature effect on zero balance (TK ₀)	% of Cn/10K		± 0.017	5	±	0.0140	
Temperature effect on sensitivity (TKc)	% of Cn/10K		± 0.017	5	±	0.0140	
Hysteresis error (dhy)	% of Cn		± 0.02		±	0.0150	
Non-linearity(dlin)	% of Cn		± 0.027	0	±	0.0167	
Creep(dcr) over 30 min.	% of Cn		± 0.025	0	+	0.0167	
Eccentric error	%	± 0.0233					
Input (R∟c) &Output resistance (R₀)	Ω	400±15&352± 3					
Nominal range of excitation voltage (Bu)	v	5~15					
Insulation resistance (Ris) at50Vdc	MΩ			≥ 50	000		
Service temperature range (Btu)	°C	-20~50					
Safe load limit (EL) & Breaking load(Ed)	% of Emax			120 &	200		
Protection class according to EN 60 529 (IEC 529)				IP6	5		
Material				Alloy	steel.		
Maximum capacity (Emax)	kg	50	100	200	300	500	75
Min. load cell verification inter(vmin)	g	20	20	50	50	100	10
Maximum platform size	mm			800>	×800		
Deflection at Emax (snom) ,approx	mm	< 0.6					
Weight(G),approx	kg	4.3 4.5					
Cable : Diameter : Ø5mm Length	m	3m					
Mounting:Cylindrical head screw				M14	-10.9		
Tightening torque	N. m			351	N.m		

-11-

_

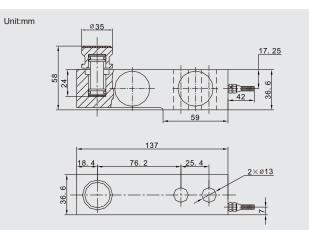




Compact installation at minimum installation height. Easy installation.

Option: Alloy steel, Stainless steel.

Material	Model
Alloy steel	GML-DHH8B
Stainless steel	GML-DSH8B





Floor scale, blending scale, hopper scale, platform scale

Item	Unit	Parameter				
Accuracy class		C 2		C 3		
Maximum capacity (Emax)	t	0.5,1,2				
Minimum LC verification interval (Vmin)	% of Emax		0.0200			
Sensitivity (Cn) / Zero balance /	mV/V	2.	0 ± 0.002 / $0\pm$	0.02		
Temperature effect on zero balance (TK0)	% of Cn/10K	\pm 0.02		\pm 0.0170		
Temperature effect on sensitivity (TKc)	% of Cn/10K	± 0.02		±0.0170		
Hysteresis error (dhy)	% of Cn	\pm 0.0330	0	\pm 0.0180		
Non-linearity(dlin)	% of Cn	± 0.0250	0	\pm 0.0167		
Creep(dcr) over 30 min.	% of Cn	± 0.023	3	±0.0167		
Input (RLc) &Output resistance (Ro)	Ω	2	400±10 & 352 ±	3		
Nominal range of excitation voltage (Bu)	V	5~15				
Insulation resistance (Ris) at50Vdc	MΩ		> 5000			
Service temperature range (Btu)	ĉ		-30~70			
Safe load limit (EL) & Breaking load(Ed)	% of Emax		150 & 200			
Protection class according to EN 60 529 (IEC 529)			IP68			
Material		Option: Alloy steel,Stainless steel.				
Maximum capacity (Emax)	t	0.5	1	2		
Deflection at Emax (snom) ,approx	mm	< 0.5	< 0.5	< 0.6		
Weight(G),approx	kg	1.3				
Cable : Diameter : Ø6mm Length	m	3.5				





Laser welded, IP68.

Self-restoring function, nominal loads:10t~50t.

Optimized for paralled connection by corner pre-adjustment Meets EMC/ESD requirements according to EN 45 501.

Option: Alloy steel, Stainless steel.

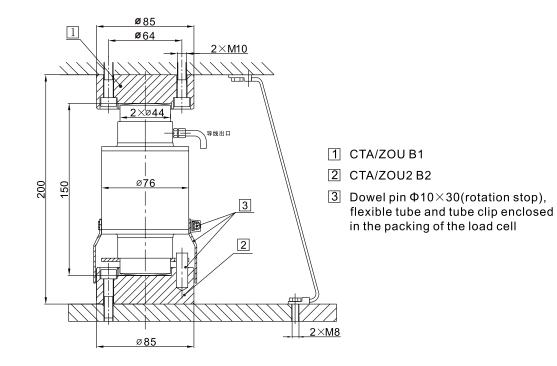
Material	Model
Alloy steel	GML-DHH4ZS
Stainless steel	GML-DSH4ZS

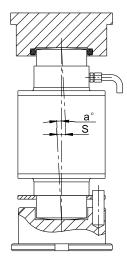
Truck scale, railway scale, axle wheel scale, floor scale

Item	Unit			Parame	eter		
Accuracy class			C 2			C 3	
Maximum capacity (Emax)	t			10,15,20	,30,40,5	0	
Minimum LC verification interval (Vmin)	% of Emax	0.0200 0.0100					
Sensitivity (Cn) / Zero balance	mV/V	2.0 ± 0.002 / 0 ± 0.02					
Temperature effect on zero balance (TKo)	% of Cn/10K	±0.02 ±0.0170					
Temperature effect on sensitivity (TKc)	% of Cn/10K		±0.0	2	±C	.0170	
Hysteresis error (dhy)	% of Cn		±0.02	70	±C	.0180	
Non-linearity(dlin)	% of Cn		±0.02	50	±C	.0167	
Creep(dcr) over 30 min.	% of Cn		± 0.03	30	±0	.0167	
Input (RLc) & Output resistance (Ro)	Ω	700±20 & 703±3.5					
Nominal range of excitation voltage (Bu)	v	5~12					
Insulation resistance (Ris) at50Vdc	MΩ	>5000					
Service temperature range (Btu)	°C			-30	~70		
Safe load limit (EL) & Breaking load(Ed)	% of Emax			150	& 250		
Protection class according to EN 60 529 (IEC 529)				IF	968		
Material			Opt	ion: Alloy	steel,Stai	nless stee	el.
Maximum capacity (Emax)	t	10	15	20	30	40	50
Min. scale verification (emin) according to En45501 [#=max. Number of load cells]	kg	5 [6#]	5 [6#]	5 [6#] 10 [8#]	10 [8#]	10 [6#] 20 [8#]	10 [4#] 20 [10#]
Recommended maximum weighing capacity of scale	t	20	30	50 80	100	120 150	100 200
Deflection at Emax (snom) ,approx	mm	0.55	0.55	0.65	0.75	0.85	0.85
Weight(G),approx	kg	2.8	3.2	3.2	3.6	3.6	3.8
Cable : Diameter : Ø5mm Length	m	10	12	12	14	16	16

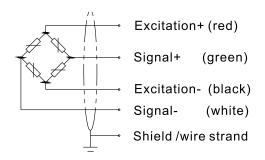


Mounting variation: for (10~50)t





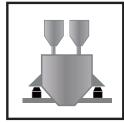
Wiring code (4-wire circuit)



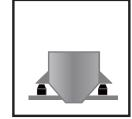
Maximum capacity (Emax)	t	10	15	20	25	30	40	50
Rball	mm	130	130	160	160	160	180	180
amax	<i>"</i> ° <i>"</i>	4.8	4.8	4.8	4.8	4.8	4.8	4.5
Smax	mm	12	12	12	12	12	12	10.5
	at Smax	6.3	6.3	9.8	9.8	9.8	12	12
FR(%of applied load)	at S=1mm	0.48	0.48	0.75	0.75	0.75	0.93	0.93

B

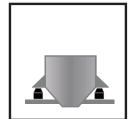
Weighing module



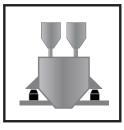
Hopper scale (small)



Hopper scale (medium)



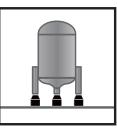
Hopper scale (large)



Batching scale



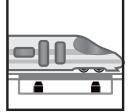
Silo scale



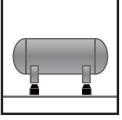
Silo scale







Railroad scale



Tank scale

www.gmweighing.com



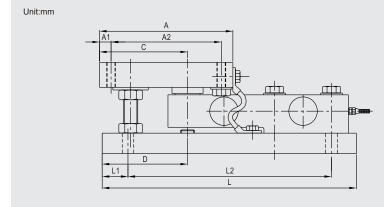


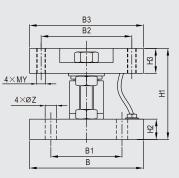
Equipped with load cell GML-DHH8SB, Accuracy class C2,C3.

Compact installation at minimum installation height.

Easy installation.

Option: Alloy steel, Stainless steel, Wtih anti-liftoff device and lifting device.



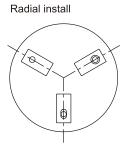


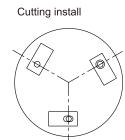
Emax [t]	A	A1	A2	С	D	L	L1	L2	В	B1	B2	B3	H1	H2	H3	Y	Ζ
0. 5,1,2	150	16	124	99	96	286	32	226	112	80	102	128	107	19	24	10	13
3	150	16	124	99	96	286	32	226	112	80	102	128	107	23	28	10	13
5,8	178	16	146	102	99	318	32	257	152	102	120	152	130	30	38	16	17
10,15	184	16	152	108	105	360	32	295	154	106	122	154	168	45	45	20	21

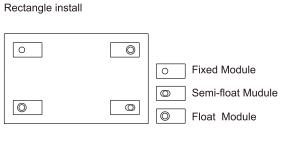
Specifications Exc+ (Red); Exc-(Black); Sig+ (Green); Sig- (White)

Maximum capacity	t	0.5	1	2	3	5	8	10	15
Limit load	% of Emax	150%							
Tatal error of load cells	% of Emax	$\pm 0.02, \pm 0.03, \pm 0.05$							
Material		Alloy steel or Stainless steel.							el.
Cable:Diameterø6mm Length	m		2.6		3.5	5.2	5.2	7	12

Mounting examples for weighing modules









<section-header>

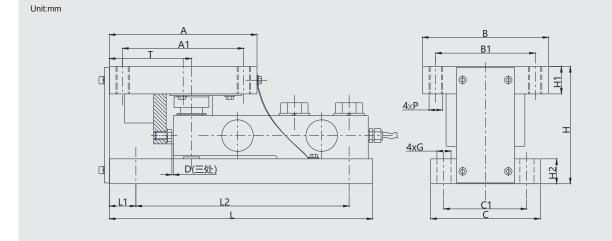
Features

Equipped with self-restoring load cell GML-DHH8SB, Accuracy class C2,C3.

Compact installation at minimum installation height.

Easy installation.

Option: Alloy steel, Stainless steel.



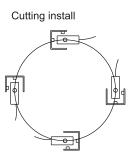
Emax [t]	Α	A1	В	B1	Т	L	L1	L2	С	C1	Н	H1	H2	Р	G	D
0.5,1,2	150	124	128	102	96	286	32	226	112	80	107	19	19	M10	ø13	1.6
3	150	124	128	102	96	286	32	226	112	80	107	24	23	M10	ø13	1.6
5,8	178	146	152	120	99	318	32	257	152	102	146	38	30	M16	ø17	1.6
10,15	184	152	154	122	105	360	32	295	154	106	216	45	45	M20	Ø21	3

Specifications Exc+ (Red); Exc-(Black); Sig+ (Green); Sig- (White)

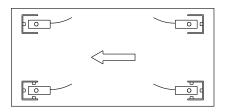
Maximum capacity	t	0.5	1	2	3	5	8	10	15
Limit load	% of Emax	150%							
Tatal error of load cells	% of Emax	$\pm 0.02, \pm 0.03, \pm 0.05$							
Material		Alloy steel or Stainless steel.							
Cable : Diameter Ø 6mm Length	m		2.6		3.5	5.	2	7	12

- 17 -

Mounting examples for weighing modules



Rectangle Install





Unit:mm

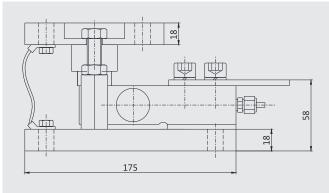


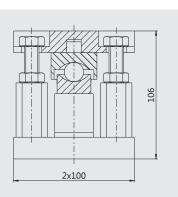
Features

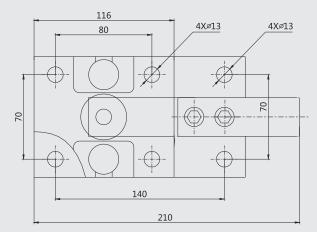
Equipped with self-restoring load cell GML-DHH8SB, Accuracy class C2,C3 .

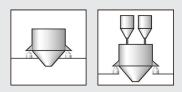
Compact installation at minimum installation height. Easy installation

Option: Alloy steel, Stainless steel, Self-restoring due to pendulum bearing, Wtih anti-liftoff device and lifting device.









Maximum capacity	kg	100,200,250,300	500,1000,2000,2500				
Limit load	% of Emax	120%					
Breaking load	% of Emax	200%					
Tatal error of load cells	% of Emax	$\pm 0.02, \pm 0.03, \pm 0.05$					
 Material材料:		Alloy steel or	Stainless steel.				
Weight (incl.load cell)	kg		7~8				
Adjustment range of the overload stop	mm	≤0.33 ≤0.45					
Cable : Diameter Ø5mm Length	m	3					



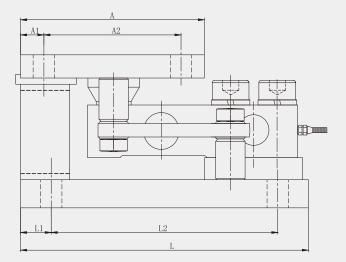


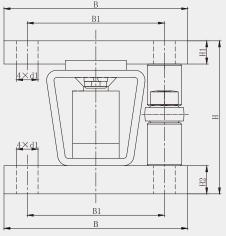
Equipped with self-restoring load cell GML-DHH8B, Accuracy class C2,C3 .

Compact installation at minimum installation height. Easy installation.

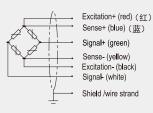
Option: Alloy steel, Stainless steel, Self-restoring due to pendulum bearing, Wtih anti-liftoff device and lifting device.

Unit:mm





Wiring code (6-wire circuit)



	Emax[t]	А	A1	A2	L	L1	L2	В	B1	Н	H1	H2	d1
	0.5,1,2	114	12.5	89	177.5	12.5	152.5	114	89	105	17	17	Ø13
	3	114	12.5	89	177.5	12.5	152.5	114	89	108	19	19	Ø13
-	4.4	150	18	112	235	25	185	150	112	125	19	22	Ø17.5
	7.5	150	18	112	235	25	185	150	112	135	22	29	Ø17.5

Maximum capacity	t	0.5, 1, 2, 4.4, 7.5
Limit load	% of Emax	150%
Breaking load	% of Emax	200%
Tatal error of load cells	% of Emax	$\pm 0.02, \pm 0.03, \pm 0.05$
Material		Alloy steel or Stainless steel.
Cable : Diameter Ø5mm Length	m	3.5

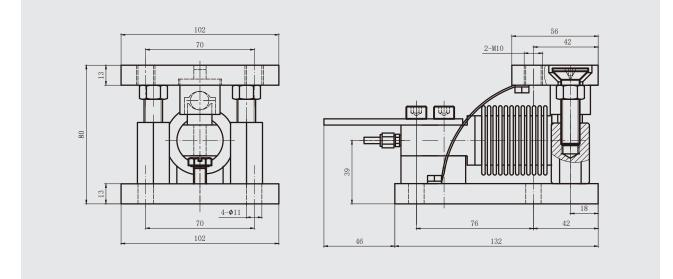


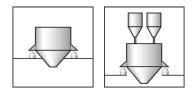


Equipped with self-restoring load cell GML-DSH5, Accuracy class C2,C3 .

Compact installation at minimum installation height. Easy installation.

Option: Alloy steel, Stainless steel, Self-restoring due to pendulum bearing, Wtih anti-liftoff device and lifting device.





Specifications Exc+ (Red); Exc-(Black); Sig+ (Green); Sig- (White)

Maximum capacity	kg	50	75	100	200	250	300	500	
Limit load	% of Emax				120%				
Breaking load	% of Emax	200%							
Tatal error of load cells	% of Emax	$\pm 0.02, \pm 0.03, \pm 0.05$							
Material			0	ption: All	oy steel,S	Stainless	steel.		
Weight (incl.load cell)	kg				8~9				
Adjustment range of the overload stop	mm	≤0.33 ≤0.25 ≤				.45	≤().8	
Cable : Diameterø5mm Length	m	3							

- 20 -----

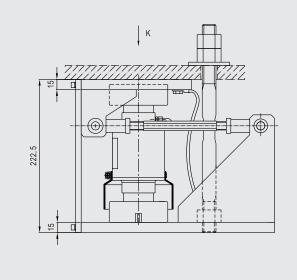


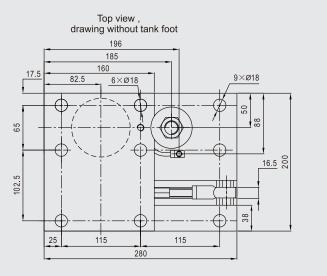


Equipped with self-restoring rocker pin load cell GML-DHH4ZS, Accuracy class C2,C3 .

Compact installation at minimum installation height. Easy installation.

Option: Alloy steel,Stainless steel, Designed for lift-off device, Stay rod included in the scope of supply.





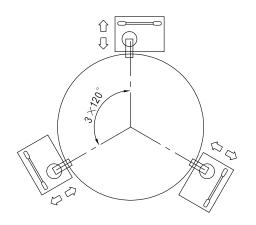
Specifications Exc+ (Red); Exc-(Black); Sig+ (Green); Sig- (White)

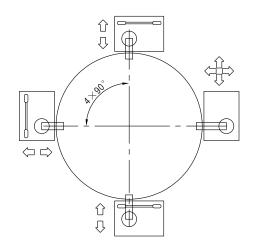
Maximum capacity	t	10	20	25	30	40	50			
Limit load	% of Maximum capacity	150%								
Restoring force (at 1mm side offset vertically to the control arm direction)	% of Applied load	0.45	0.49	0.65	0.76	0.94	0.98			
Maximum permissible side offset transverse to the control arm axis	mm	4.0								
Maximum permissible horizontal force in the control arm direction	kN	50								
Max. permissible lifting force (when a lift-off device is used)	kN			8	0					
Material		Option: Alloy steel, Stainless steel.								
Weight(G),approx	kg	19								
Cable : Diameter Ø 6mm Length	m	10	1	2	14	1	6			



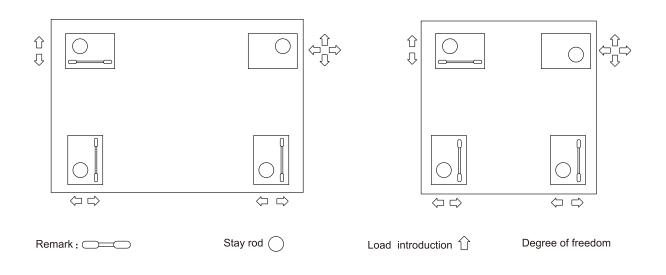
Mounting examples for weighing modules with stay rods:

Cylindrical arrangement of the weighing module below tanks





Rectangular arrangement of the weighing module below tanks



- 22 -

Further accessory:

Fixed bearings with the same installation height as the weighing module.









Linkedin

Facebook

Wechat



General Measure Technology Co.,Ltd.

Address: Room2208, Block A, Building 6, Shenzhen International Innovation Valley, Nanshan District, Shenzhen, Guangdong Province, P.R.China. Tel/Wechat: +86 185 6585 5789 E-mail: xjlv@szgmt.com Website: www.gmweighing.com